


Hard and Soft c

pencil car	city cup	fence cent	cow cab	ice face	mice cap
		- For			1
2 2			B	C.	


Hard and Soft g

The letter **g** can have hard and a soft sound. Draw a line to match word with its picture

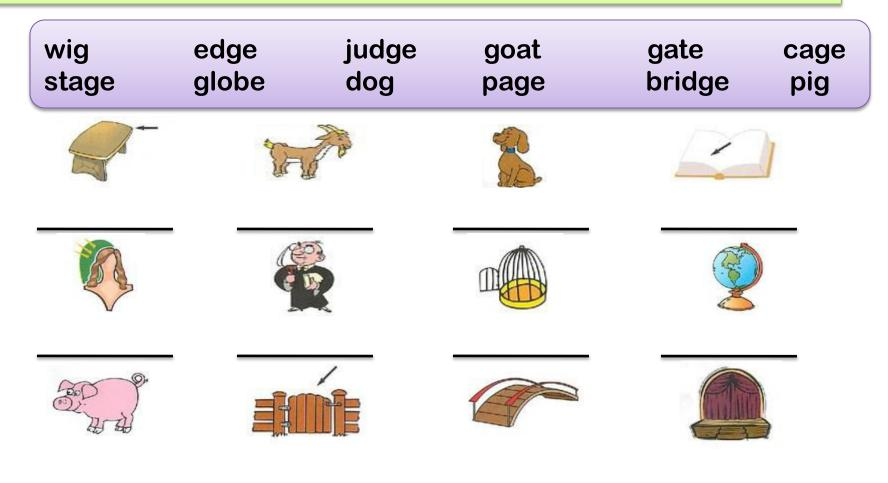


Hard and Soft g

Write each picture name from the previous page in the correct column.

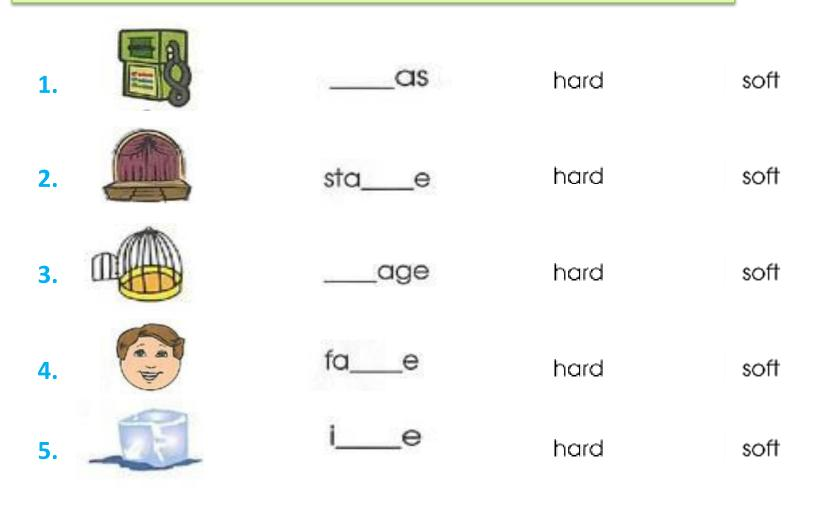


Hard and Soft g



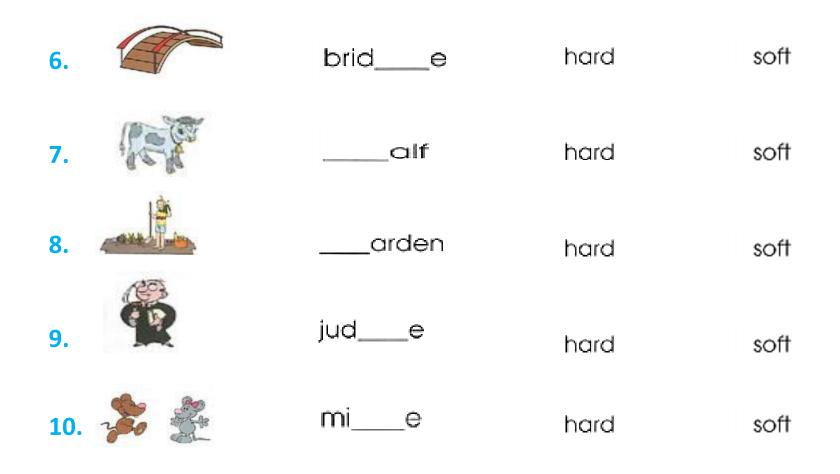
Review

Write the missing letter **c** or **g** for each word. Then, circle the word *hard* or *soft* tell how the letter sounds.



Review

Write the missing letter **c** or **g** for each word. Then, circle the word *hard* or *soft* tell how the letter sounds.



Check Up

Circle the word that best completes each sentence. Then, write the word in the blank.

1. Mom has on a _____ dress.leglaceplace

- 2. We will drive across the ______. judge fence bridge
- 3. We saw a _____ at the farm.goatgasedge
- 4. Dad goes to work in the ______. ice fence city

Check Up

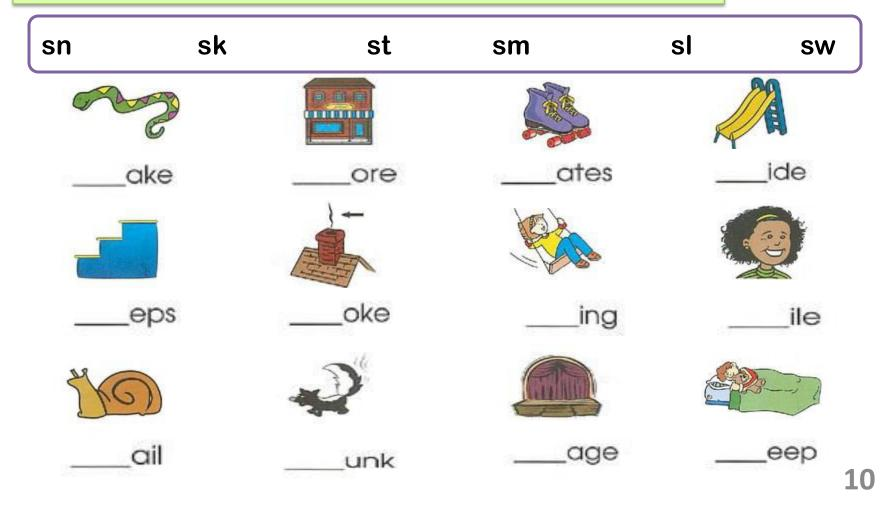
Circle the word that best completes each sentence. Then, write the word in the blank.

5.	Emily wears a		in it	is cold.
	COW	cab	coat	
6.	What do you pla	nt in your		_?
	cup	cage	garden	
7.	I like to go dowr	n the	•	
	edge	mice	pencil	

He will wash the dog in the ______.
judge page cent

Consonant blends with S

Write the consonant blend that shows the beginning sound of each picture name.



Consonant blends with S

square	snap	spoon	sled	store	scare
		Sec. 6			2
^Q	0				20
				10	
New	P				

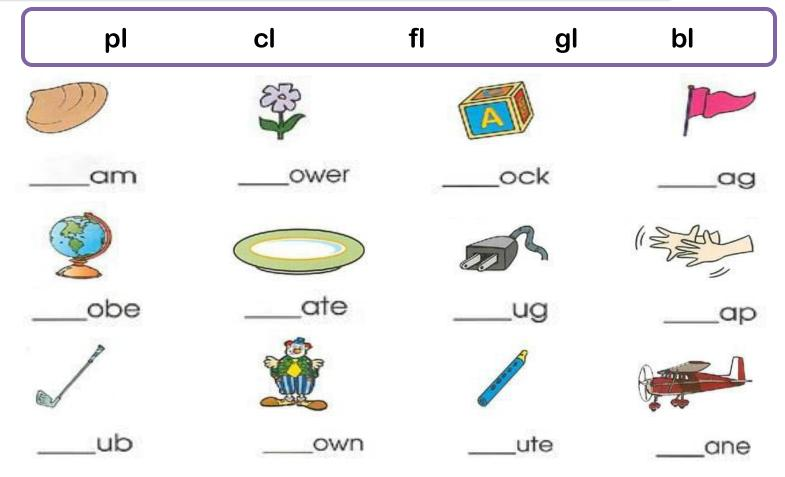
Consonant blends with S

Write two sentences. Use one word form the previous page for each sentence.

1.	
2.	

Consonant blends with L

Write the consonant blend that shows the beginning sound of each picture name.



Consonant blends with L

blow	clip	flame	glass	fly	flute
				2 Contraction of the second se	
and the second s		Land Land	A CONT		

Consonant blends with L

Write two sentences. Use one word form the previous page for each sentence.

,		

Consonant blends with R

Write the consonant blend that shows the beginning sound of each picture name.

dr	br	cr	fr	tr	pr
		SR	-		
i	de	og	ow	7	idge
	5			<	
	ab	ess	um		ap
	Real Provide American Science Provide American				****
	_ize	oom	ame		uit

Consonant blends with R

crayon	tray	prince	dress	crown	tree
					10
		/	1		
6			X)		
					9

Consonant blends with R

Write two sentences. Use one word form the previous page for each sentence.

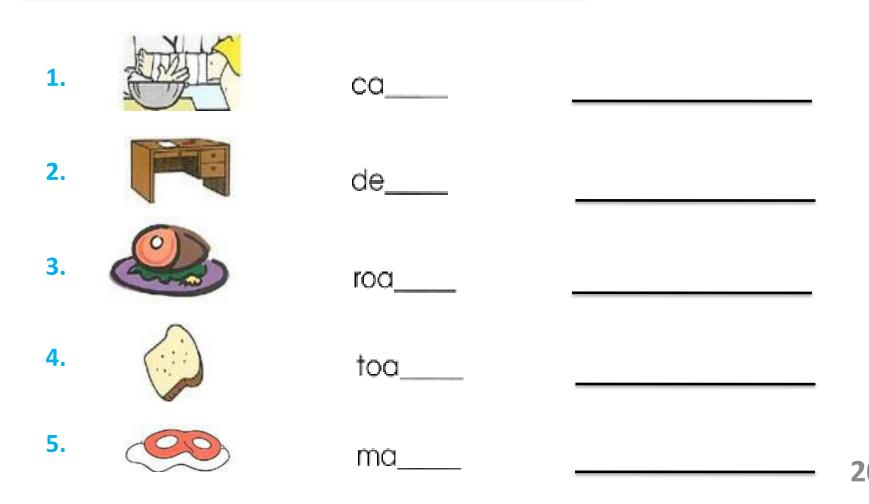
1.	
2.	

Review

bridge crab	stage sled	snake globe	grass flag	tree plug	crab bride
	Contraction of the second seco	2			
	Contraction of the second seco		RAMARDAN ADD DO DO DANA		
			p	12	5

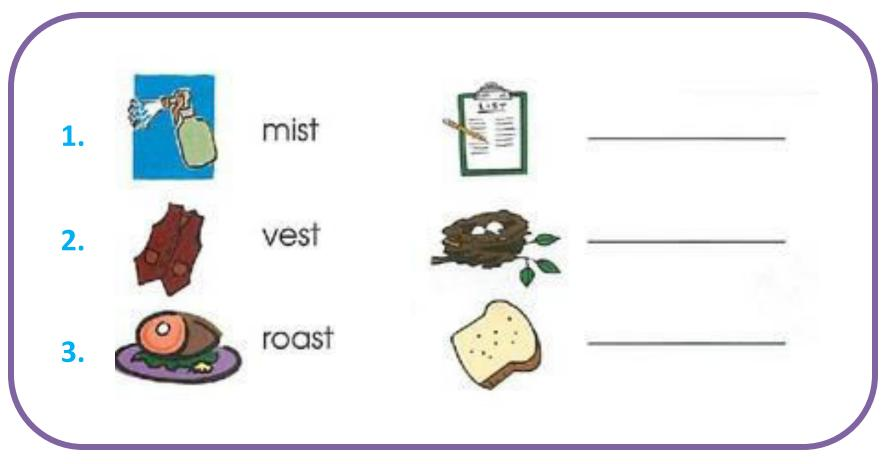
Final Consonant Blends

Write the final consonant blend for each word. Then, write each word again




Final Consonant Blends

Write the word that rhymes with each word below.



Final Consonant Blends

Circle the consonant blend that you hear at the end of each picture name.

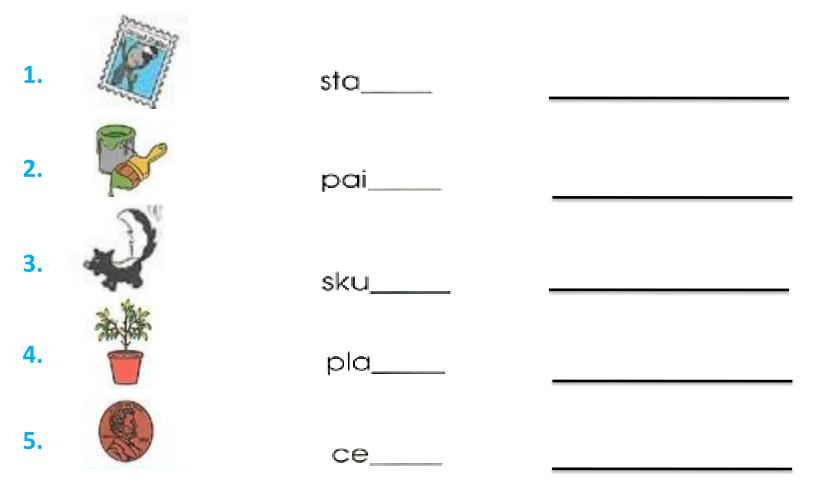


Review

mask chest	list tusk	vest roast	desk nest	fist crust	mist toast
				e the	
				O-	
	and	LIST AND AND AND AND AND AND AND AND AND AND			

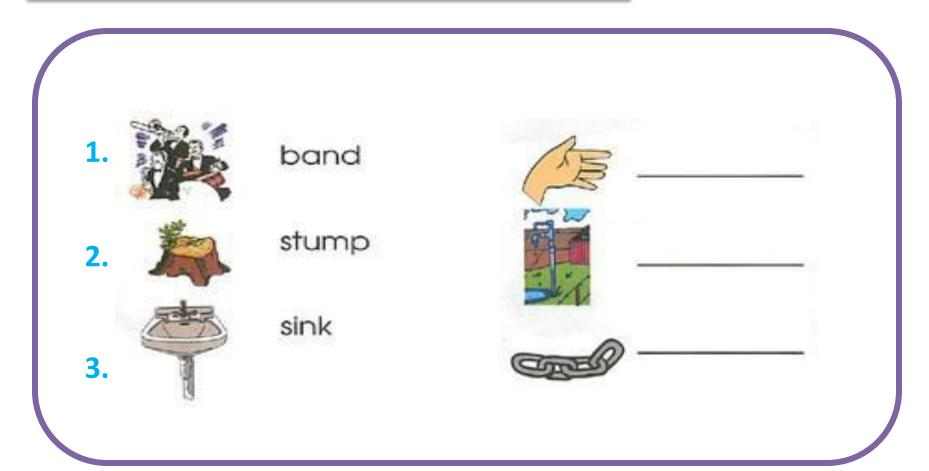
Final Consonant Blends

Write the final consonant blend for each word. Then, write each word again




Final Consonant Blends

Write the word that rhymes with each word below.



Final Consonant Blends

Circle the word that names each picture.

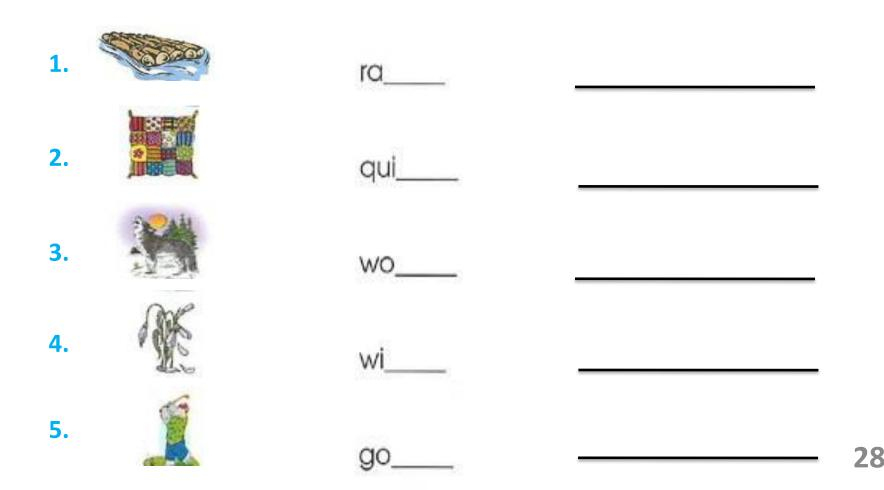


Review

cast skunk	cent sink	mask pond	hand desk	plant bank	lamp stamp
	4	D.	AR	DANK	
		Contraction of the second seco			
			LA LA		

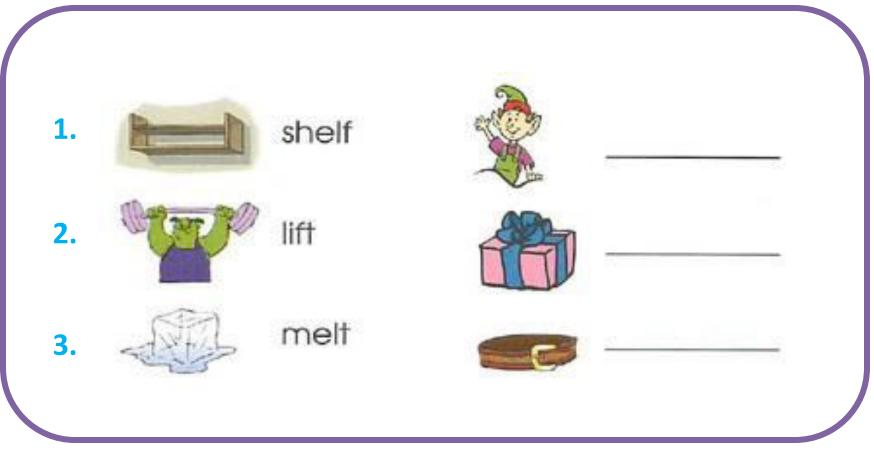
Final Consonant Blends

Write the final consonant blend for each word. Then, write each word again



Final Consonant Blends

Write the word that rhymes with each word below.



Final Consonant Blends

Circle the word that names each picture.

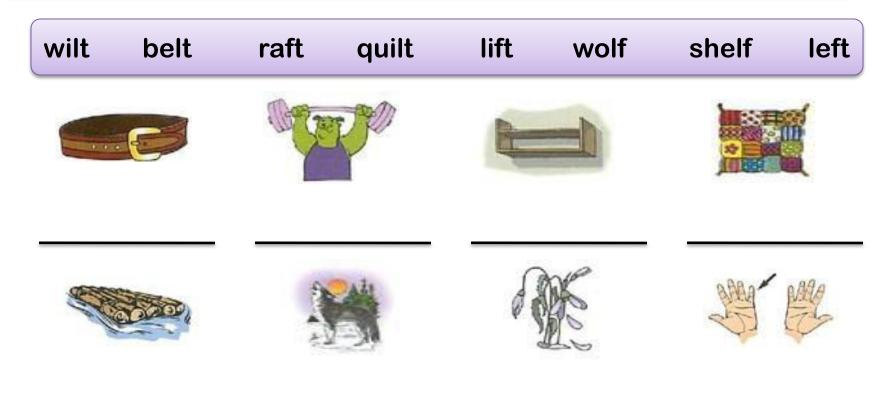


Final Consonant Blends

Write two sentences. Use one word form the previous page for each sentence.

1.	
2.	

Final Consonant Blends



Final Consonant Blends

Look at the picture and write the word that best completes each sentence.

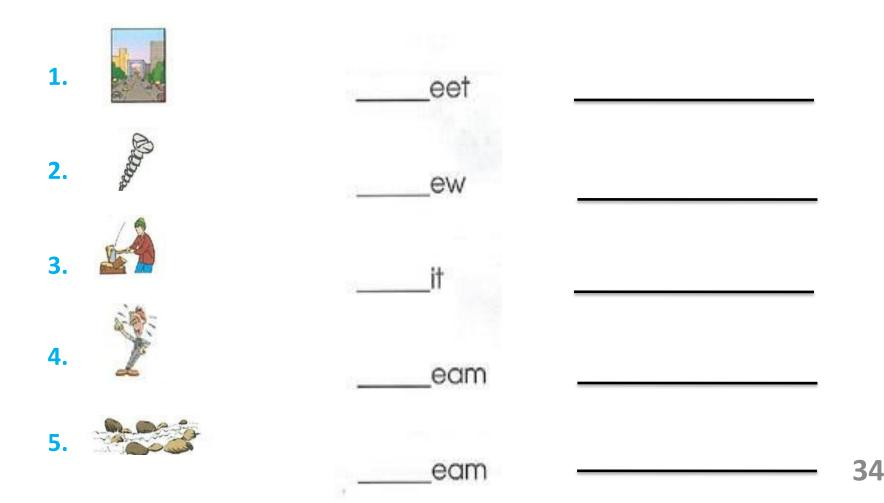
1. The ______ is very small.

- Mom gave Dad a ______.
- **3.** Do you play _____?
- 4. Put the books on the ______.
- 5. The ice will ______ in the sun.



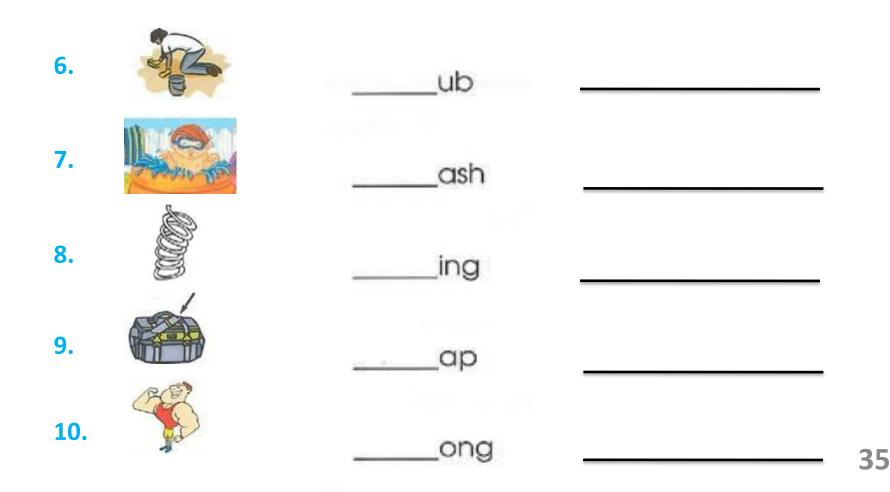
3-Letter Consonant Blends

Write the final consonant blend for each word. Then, write each word again




3-Letter Consonant Blends

Write the final consonant blend for each word. Then, write each word again



3-Letter Consonant Blends


Draw a picture to go with the word below. Then, write a sentence that tells about the picture. Make sure to use the word in the sentence.



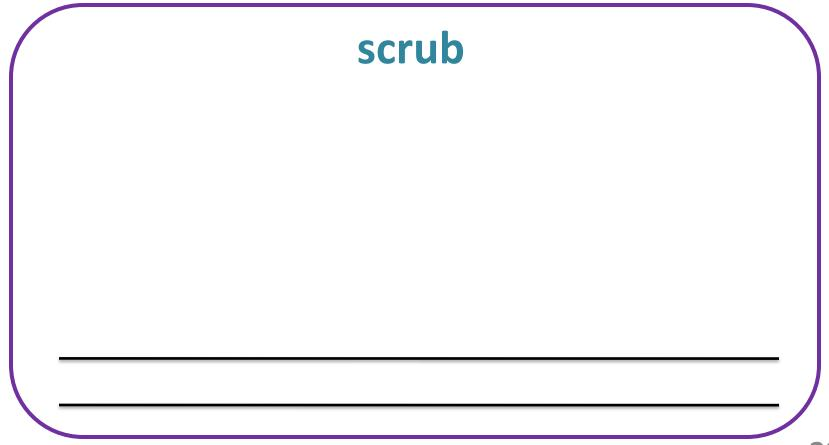
3-Letter Consonant Blends



3-Letter Consonant Blends



3-Letter Consonant Blends



3-Letter Consonant Blends

Write the word from the box that best completes each sentence.

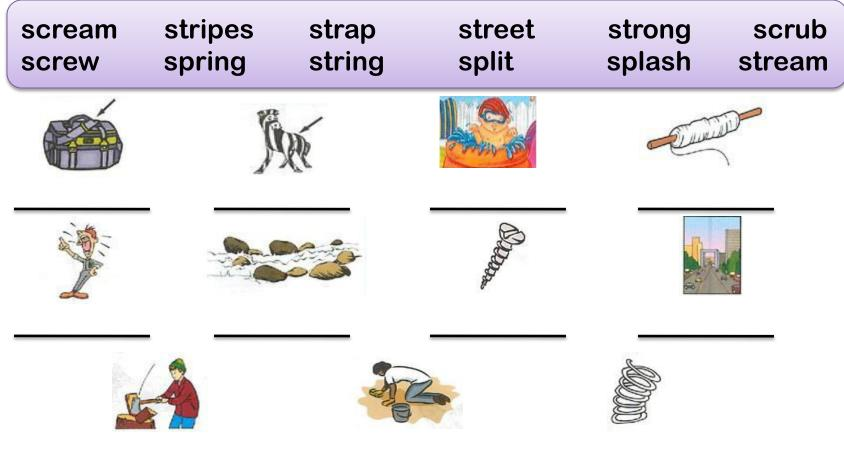
stripes	scrape	street	sprain	spray
scr	ap sp	lash str	ream scru	Jb

1.	There are many houses on my	•
----	-----------------------------	---

- 2. Dad will ______ the garden with the hose.
- 3. Steve makes a big ______ when he jumps in the pool.
- 4. Write your name on this ______ of paper.
- 5. Grandpa and I fish in the _____.
- 6. I do not like to _____ the floor.
- 7. Oliver has a _____ on his knee.
- 8. My kitten has black and gray_____.
- 9. Mom got a bad ______ when she fell.

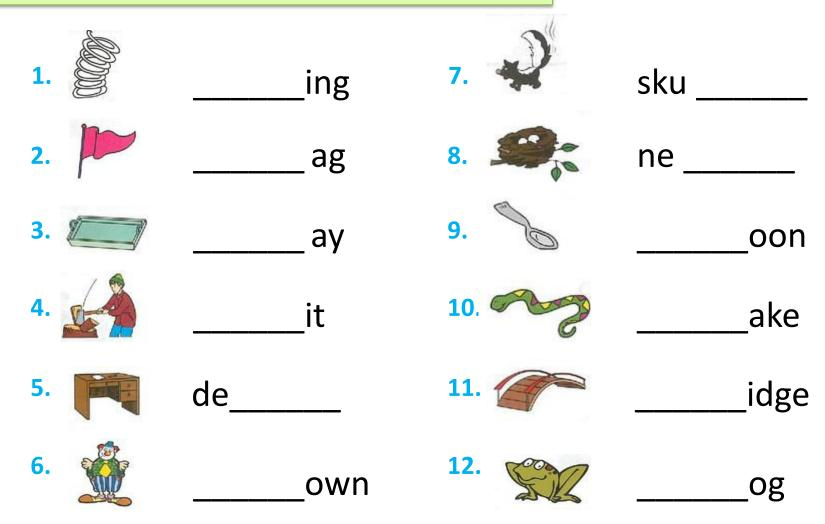
3-Letter Consonant Blends

Write the word from the box that names each picture.



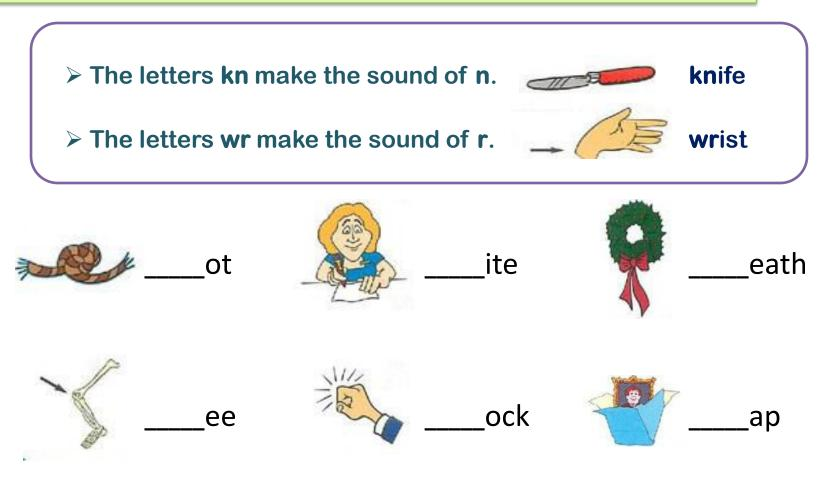
Review

Write the final consonant blend for each word.



Silent Consonants

Write **kn** or **wr** to show the letters that make the beginning sound of each picture name.



Silent Consonants

Write two sentences. Use one word form the previous page for each sentence.

1.	
2.	

Silent Consonants

Write the word from the box that names each picture.

wrench	knock	wrist	kneel	write	knit
					TE
		- m			
2		12 mar			5
5			All the second sec	10	-

Silent Consonants

Write two sentences. Use one word form the previous page for each sentence.

1.	
2.	

3-Letter Consonant Blends

Write the word from the box that best completes each sentence.

	knot write wrap knife know knock knee knit wrong
1.	Can you this gift for Mom?
2.	I how to swim.
3.	T.J. likes to letters.
4.	I fell and hurt my
5.	The telephone call was a number.
6.	Grandma wants to a scarf for me.
7.	There was a in the rope.
8.	I hear a at the door.
9.	Put a and fork on the table.

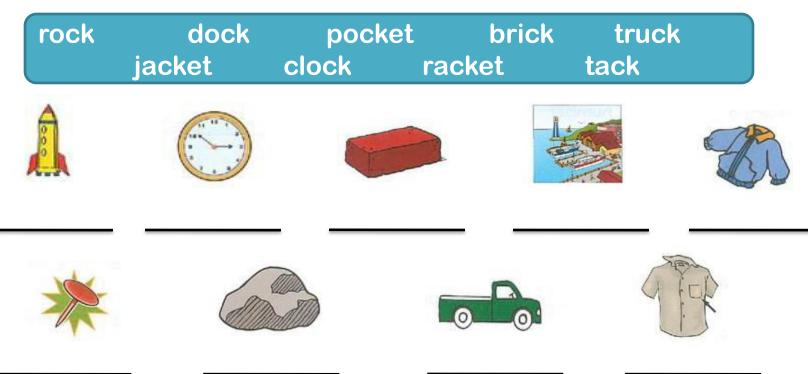
Silent Consonants

Write the word from the box that names each picture.

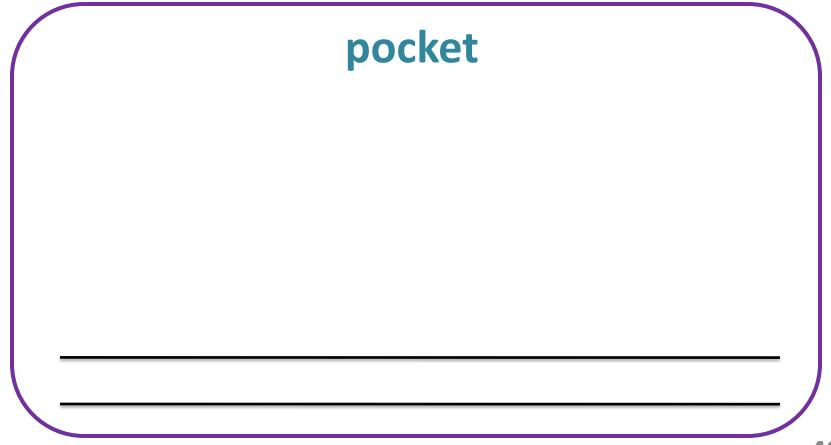
> The letters ck make the sound of k.



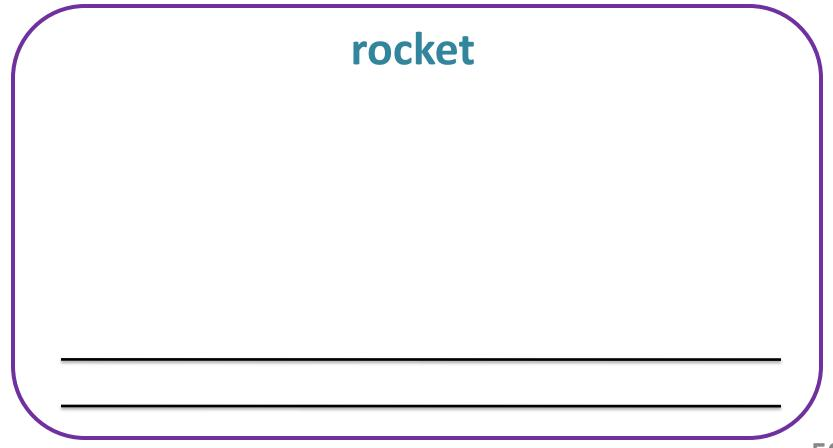
duck



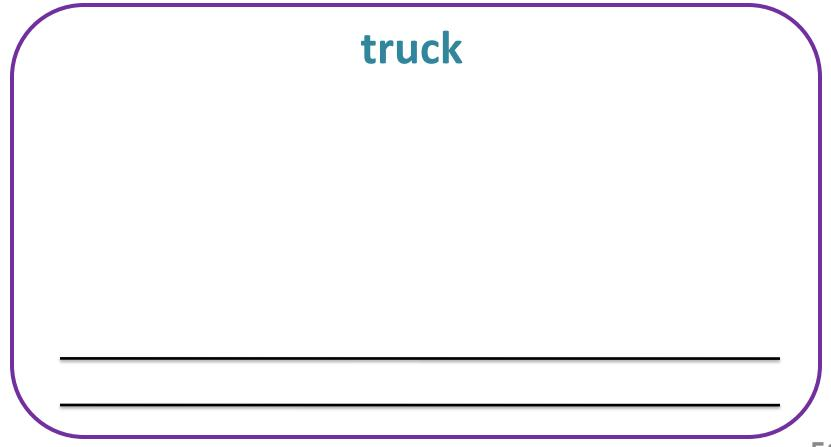
Silent Consonants




Silent Consonants



Silent Consonants



Silent Consonants



Silent Consonants

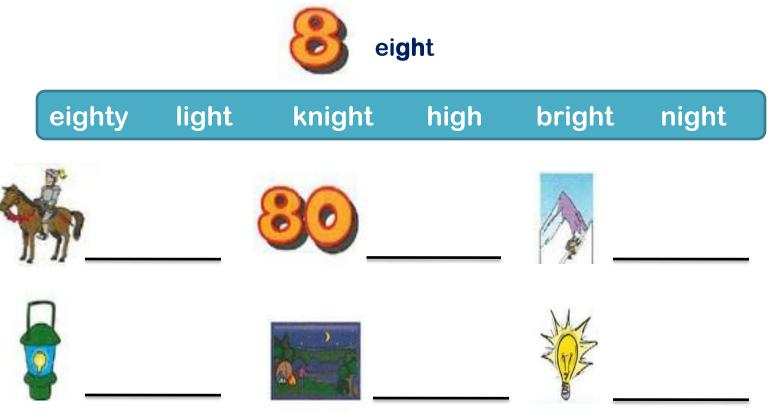
Write the word from the box that best completes each sentence.

	pack duck			cks	clock
	tricks	lock	black	dock	
1.	Did you hear that _		quack	</th <th></th>	
2.	Му	shows the	wrong tir	ne.	
3.	Grandma has baby		at th	e farm.	
4.	Dad gave me a		for my b	ike.	
5.	My dog has	an	d white f	ur.	
6.	Mom steered the k	ooat to the		•	
7.	Dave put his books	in his		_ .	
8.	Matt likes to play _		on his	friends	
9.	I am hungry for a_				

Silent Consonants

Write the word from the box that names each picture.

> When **g** and h are together in a word, they are often silent.



Silent Consonants

Write two sentences. Use one word form the previous page for each sentence.

1.	
2.	


Silent Consonants

Write the word from the box that best completes each sentence.

	might right fight night tight eighty light high sight
1.	Grandpa is almost years old.
2.	We not have school tomorrow.
3.	My red jacket is too
4.	Mom was about the storm.
5.	The snowy trees are a pretty
6.	The is very bright.
7.	It rained all long.
8.	I can't reach that shelf.
9.	Dad doesn't like it when we

Silent Consonants

Write a sentence that tells about each picture.



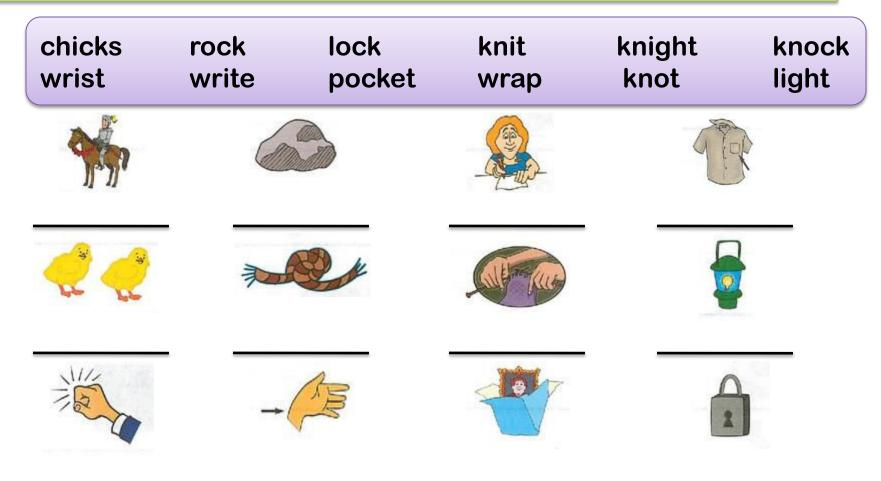
Silent Consonants

Write a sentence that tells about each picture.

4 .	
5.	
6 .	58

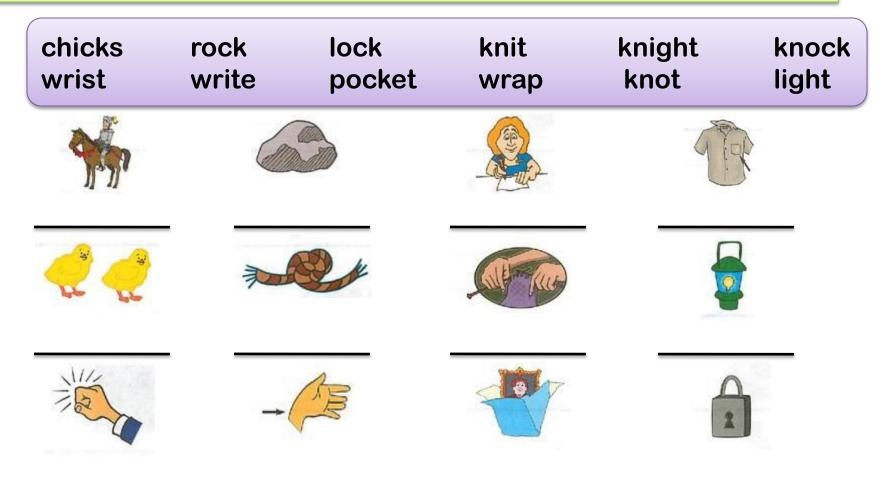
Silent Consonants

Write the word from the box that names each picture.



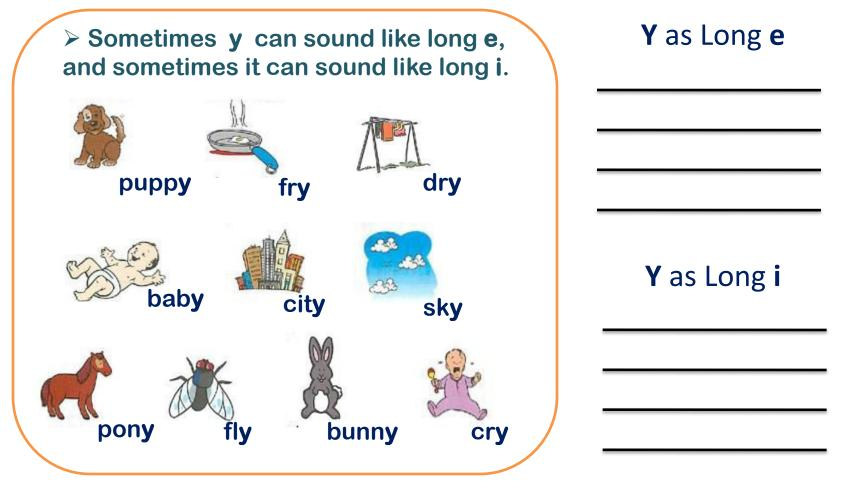
Silent Consonants

Write the word from the box that names each picture.




The Sounds of Y

Read the words. Write each word in the correct column.



The Sounds of Y

Write the word from the box that names each picture.



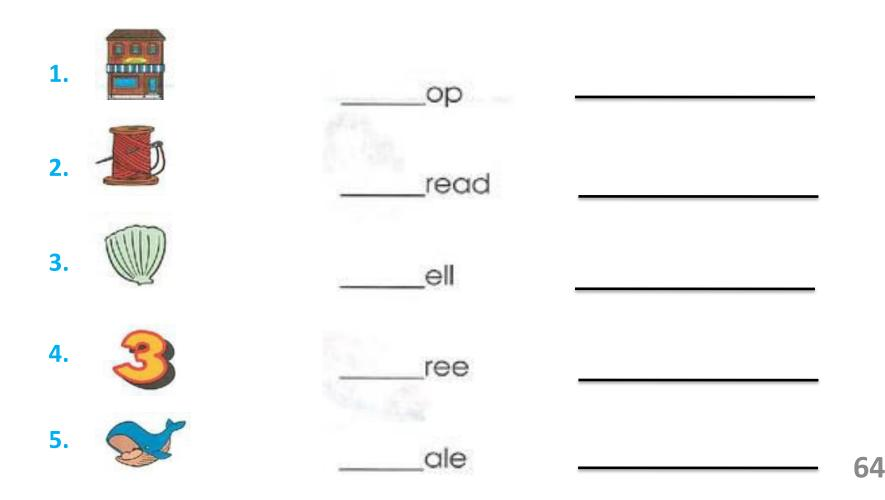
The Sounds of Y

Write the word from the box that best completes each sentence.

	silly cry ci muddy happ	ity story try y fry puppy
••	Can you hear the baby	?
•	The is a	busy place.
3.	Dad will	not to be late.
.	It is after	r it rains.
	My brother takes good car	re of his new
•	Elise isv	when she reads.
•	Molly will read us a	•
	Josh told us	joke.
).	Do you know how to	an egg?


Consonants Pairs

Write the letters **sh**, **ch**, **th** or **wh** to complete each word. Then, write each word again.



Consonants Pairs

Write the final consonant blend for each word. Then, write each word again



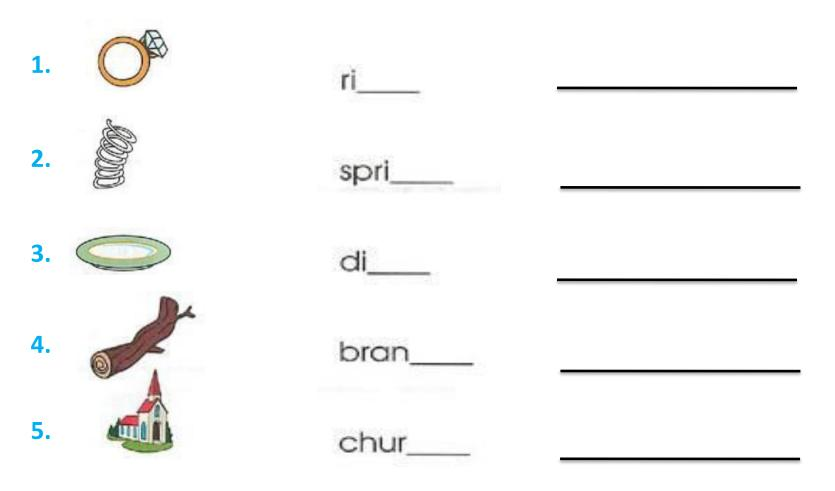
Consonant Pairs

Write the word from the box that names each picture.

wheel think	ship cheese	chair throat	whale thread	shoe cheek	shelf thin	
a a a a a a a a a a a a a a a a a a a						

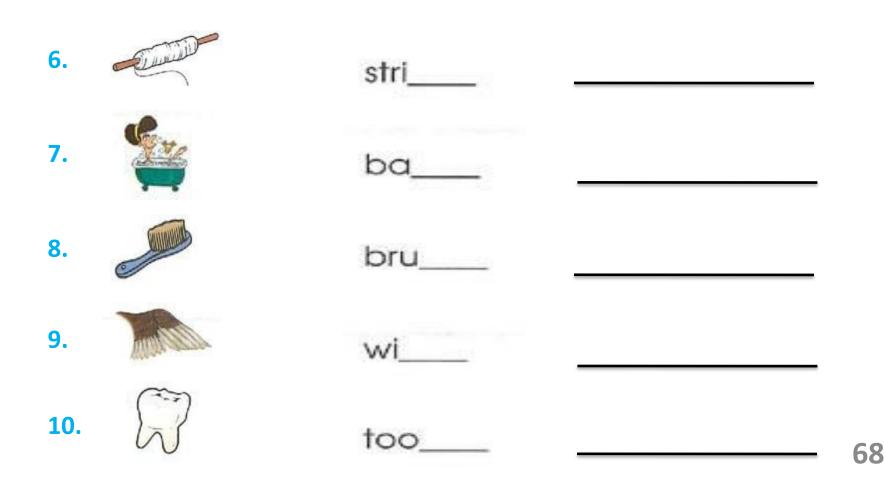
Final Consonants Pairs

Write the letters **sh**, **ch**, **tch** or **ng** to complete each word. Then, write each word again.



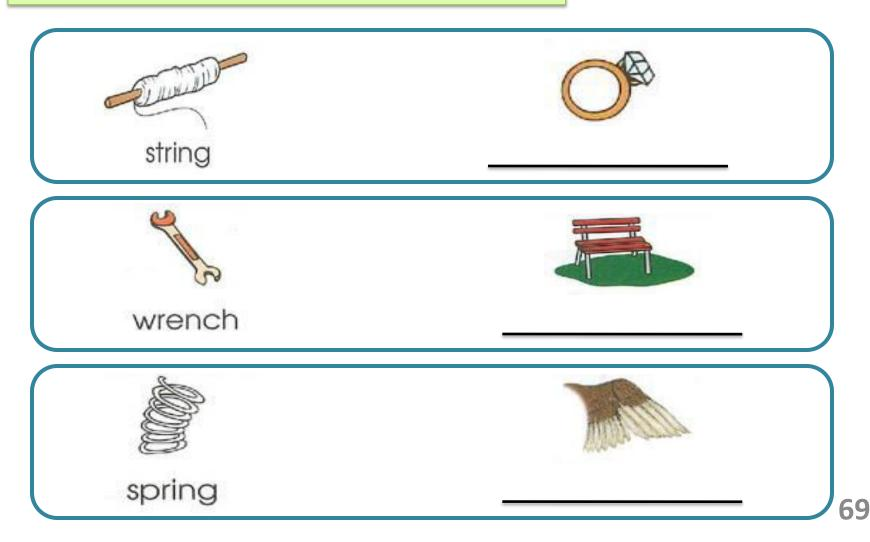
Final Consonants Pairs

Write the final consonant blend for each word. Then, write each word again



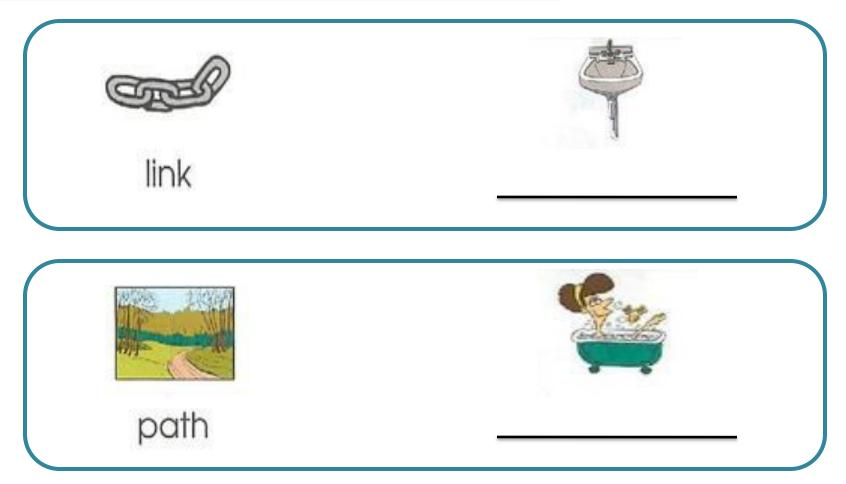
Final Consonants Pairs & Blends

Write a sentence that tells about each picture.



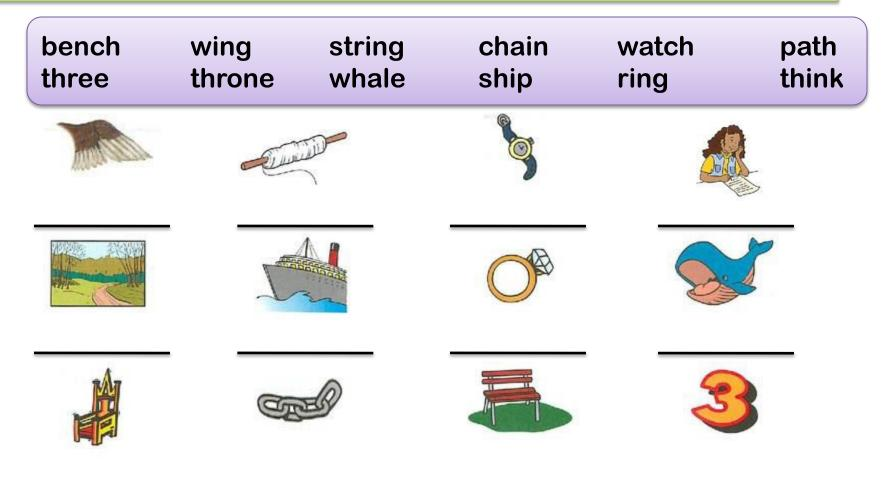
Final Consonants Pairs & Blends

Write a sentence that tells about each picture.



Review

Write the word from the box that names each picture.



Review

Write the word from the box that best completes each sentence.

wing shade	beach e wash		bring ship	bench splash	
1.	The mouse at a _	of	_of		
2.	Mom and Dad sailed on a				
3.	Can you a snack to the picnic.				
4.	Patty walked on	in tl	in the woods.		
5.	My sister is sitting on the green on the park.				
6.	To stay cool, I sit in the				
7.	The bluebird has a broken				
8.	At the	, we l	ike to	in	the water.
9.	You should		your dirty		-· 72